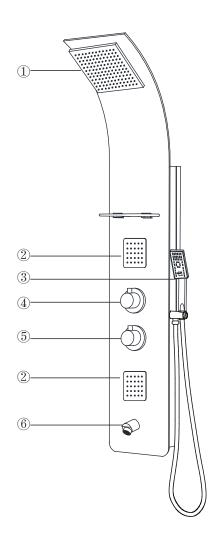
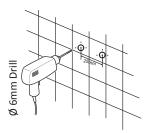
- I . Function (figure 1)
- 1. Head shower
- 2. Massage jet
- 3. Hand shower
- 4. Diverter:4-ways
- 5. Thermostatic mixer
- 6. Spout

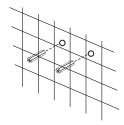


Note! Before drilling any hole for fixing your shower panel esure that there are no hidden cables or pipework within the wall

${\ { m I}}$. Drill the holes in the wall



 $\ensuremath{\mathbb{I}}$. insert the wall plugs inside the holes



Ⅲ. Tighten the screws to the wall with wall mounting brackets



